InSite Listeria

Environmental Surface Screening Test for Listeria spp.

Part No: ATP-160-50LC (50 tests), ATP-160-100-LC (100 tests)



This test kit's performance was reviewed by AOAC Research Institute and was found to perform to the manufacturer's specifications.

The AOAC Research Institute has validated the Insite *Listeria* device for detecting *Listeria* spp. on environmental surfaces (plastic, ceramic, stainless steel).

Description/ Intended Use:

InSite Listeria is a screening test for Listeria species, intended to be used for environmental monitoring in food processing environments after cleaning. A color change of the media from yellow/amber to grey/black is considered presumptive positive for Listeria species.

Principle:

InSite *Listeria* contains a proprietary formula of antibiotics, growth enhancers and color-changing compounds. Antibiotics inhibit most non-*Listeria* microorganisms while growth enhancers provide recovery nutrients to support growth of sub-lethally injured *Listeria*. Indicator compounds turn broth from yellow to black by utilizing β-glucosidase enzyme produced by *Listeria* species.

Required Materials (Not Included):

• Incubator set to 37 ± 1 °C, available from Scigiene

Catalog No. Description

ATP-625 Small Format Digital Dry Block - with

12 well block included

ATP-670 Lab Format Digital Dry Block Incubator -

2 x 35 well blocks included

Self-sealing adhesive tape, plastic wrap, or paraffin film

Directions:

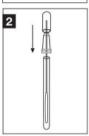
- 1. When collecting sample, make sure to use aseptic technique. Do not touch swab or inside of sampling device. Holding swab tube firmly, twist and pull top of swab out of swab tube. Foam tip swab is pre-moistened; condensation may be visible on inside of swab tube this is normal. Thoroughly swab a standard 10 x 10 cm (4 x 4 inch) area of interest for a typical flat surface. Rotate swab as sample is being collected to ensure maximum sample pickup and apply enough pressure to create flex in swab shaft. For irregular surfaces, ensure swabbing technique remains consistent for each test and swab a large enough area to collect a representative sample.
- After swabbing desired test area, place swab back in swab tube and close device firmly. Tip: Seal device to avoid accidental spillage by wrapping joint of swab tube and bulb with adhesive tape or self-sealing wrap.
- To activate InSite *Listeria*, hold swab tube firmly and use thumb and forefinger to break Snap-Valve by bending bulb forward and backward. Squeeze bulb 3 – 4 times, expelling all liquid down into tube.
- Gently massage bottom of tube by squeezing tube 3 times, then shake for 3 seconds. This will help release cells from swab and displace air bubbles
- Incubate for 24 48 hours at 37 ± 1 °C. Observe media color change and refer to Interpretation of Results below. Results cannot be considered negative until sample has been incubated for 48 hours.

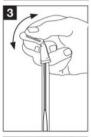
Interpretation of Results:

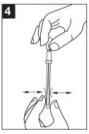
When Listeria is present in the sample, the media will turn grey/black. Refer to the chart of color photos on page 2.

- No change in media color after 48 hours indicates sample is negative for Listeria species.
- Grey/black color change is indicative of Listeria species.













Listeria-like Organisms:

Certain bacteria in high numbers such as *Enterococcus spp.* can produce blackening of the media. Detection of these "*Listeria*-like" organisms in the environment can indicate that improvements in cleaning and sanitation are needed and that conditions at the sample site may be conducive to the growth of *Listeria*. A higher rate of presumptive positives can be expected when testing highly contaminated surfaces such as floors and drains. To verify the presence of *Listeria* in a presumptive positive sample Scigiene recommends testing the incubated media from the Insite device with a more specific method e.g. PCR, ELISA, or lateral flow.

Confirmation:

Presumptive positive samples can be confirmed by an appropriate reference method such as:

- U.S. FDA Bacteriological Analytical Manual (BAM)
- USDA FSIS Microbiology Laboratory Guidebook (MLG)
- Health Canada Compendium of Analytical Methods
- International Organization for Standardization (ISO)

Presumptive positive samples can also be confirmed with Hygiena's BAX® System PCR Assays for Genus *Listeria* or *Listeria* monocytogenes.

Any confirmatory results should be handled according to appropriate regulations.

Storage & Shelf Life:

- Store devices at 2 8 °C (35 46 °F)
- Devices have a 12-month shelf life.
- · Check expiration date on label.

Disposal:

Disinfect before disposal. InSite devices can be disinfected by autoclaving, incinerating, or by soaking unsealed devices in 20% bleach for 1 hour. Then, they can be placed in the trash. Alternatively, InSite devices may be discarded at a biohazard waste disposal facility.

Safety & Precautions:

Components of InSite devices do not pose any health risk when used correctly. Used devices should be considered a biohazard and should be disposed of safely in compliance with Good Laboratory Practice and Health and Safety Regulations.

- InSite Listeria is intended to be used on production and environmental surfaces after cleaning.
- A certain species of Listeria (Listeria monocytogenes, or "L. mono") is a
 human pathogen. Samples that are presumptive positive for Listeria
 should be assumed to potentially contain Listeria monocytogenes and
 be handled accordingly. Immuno-compromised individuals and pregnant
 women are particularly susceptible to exposure of L. mono and should
 not be allowed in the vicinity of testing.

Liability:

As with any culture medium, InSite results do not constitute a guarantee of quality of food, beverage products or processes that are tested with these devices. Hygiena will not be liable to user or others for any loss or damage, whether direct or indirect, incidental or consequential from use of these devices. If this product is proven to be defective, Hygiena's sole obligation will be to replace product, or at its discretion, refund the purchase price. Promptly notify Scigiene within 5 days of discovery of any suspected defect and return product to us. Please call Customer Service for a Returned Goods Authorization Number.

Contact Information:

If more information is required, please visit us at http://www.scigiene.com or contact us at:



1295 Morningside Avenue, Unit 16-18 Scarborough, ON M1B 4Z4 Canada Phone: 416-261-4865 Fax: 416-261-7879 www.scigiene.com

InSite Listeria

Environmental Surface Screening Test for Listeria spp.

Part No: ATP-160-50LC (50 tests), ATP-160-100-LC (100 tests)

NATURAL LIGHT		
NEGATIVE	LISTERIA SPP.	LISTERIA SPP.
_	+ spp.	+ spp.
YELLOW	GREY	BLACK
TEELOW	GNET	BLACK
	PRESUMPTIVE POSITIVE FOR <i>LISTERIA</i> SPP.	